


AlphaTales: Copycats © Scholastic Teaching Resources



Copycats



For Catie a Cutie with a capital C



No part of this publication may be reproduced in whole or in part or stored in a retrieval system, or transmitted in any form or by any means, electronic, mechanical, photocopying, recording, or otherwise, without written permission of the publisher. For information regarding permission, write to Scholastic Inc., 555 Broadway, New York, NY 10012.

Produced by Imagination Ink., based on a design by Kathy Massaro.

ISBN: 0-439-16526-1

Copyright © 2001 by Scholastic Inc.

All rights reserved. Printed in the U.S.A.



Clyde and Cleo are cats—copycats! "I bet you can't do what I can do," says Clyde.

"I can too!" says Cleo.



"I can do a cartwheel," says Clyde. "Can you?"

"I can too!" says Cleo.



"I can ride a camel," says Cleo.
"Can you?"

"I can too!" says Clyde.



"I can bake a coconut cake," says Clyde. "Can you?"



"I can too!" says Cleo.



"I can build a castle," says Cleo.
"Can you?"



"I can too!" says Clyde.



"I can grow carrots, corn, and cabbages," says Clyde. "Can you?"



"I can too!" says Cleo.



"I can carry a cup of cocoa on my head," says Cleo. "Can you?"




"I can too!" says Clyde.
"Look out for the car!" yells Cleo.



Clyde crashes into Cleo. The cups crash to the ground.



Clyde looks at Cleo. Cleo looks at Clyde. They are both covered in cocoa. "I can stop being a copycat," says Clyde. "Can you?" "I can too," says Cleo.






See page 19 for answers.

Cc Cheer

- C is for cat, C is for cap
- C is for carrot, crayon, and clap
- C is for camel, cow, cup, and car
- C is cookies in a cookie jar
 Hooray for C, big and small—
 the coolest, craziest letter of all!




Reading Tips



Here are some quick and fun ways to use this story to help children build important alphabet recognition skills.

- Ask children to find big C and small c at the top of the front cover. Review the C/c sound with children. Can they find a word on the cover that begins with the letter C/c? Read the title aloud, emphasizing the C/c sound as appropriate.
- Flip the book over and read the story summary on the back cover. Ask children to point out words they hear or see that begin with C/c. Explain that the story you are about to read includes many more words that begin with the letter C/c. Can they help you find them?
- Read the story aloud once for pleasure and enjoy together the whimsical illustrations. Then reread the book, emphasizing the initial C/c sound in the appropriate words. Ask children to listen closely for and identify all the words that start with C/c. Point out these words in the text, and make a list of them.
- Write each of the words from your list on an unlined index card. Read each word on the cards aloud with children. On another reading of the story, children can match the words on the index cards with the words in the story.
- Pages 16-17 of the book depict a busy scene full of C/c words. Some of these words have been introduced in the story, but a few are new. Ask children to find as many C/c words as they can. Add any new words to your list. The C/c words depicted in the scene include: cats, caps, canoe, cup, corn, carrot, cake, camel, camera, clouds. (Children may come up with other C/c words on their own!)
- Read aloud the cheer on page 18 several times, with lots of energy and enthusiasm. Invite children to join you in reciting the cheer when they feel ready. Encourage them to find any new C/c words in the cheer. Again, add these words to your list.
- Don't let your exploration of the letter C/c end with the story! Display your list of words in a place where children can easily see it. During the rest of the day or week, children can add new C/c words that they encounter in other books, on signs, on food labels, and so on.



Can you do a cartwheel? Can you ride a camel? Clyde and Cleo can! See what happens when these copycats try to outdo



young children recognize letters and the sounds they make.

Lay the foundation for reading success with these kid-pleasing books — one for each letter of the alphabet!